Configuration

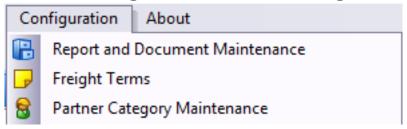
How do I configure Freight Terms? What do Freight Terms Mean?

How Are Freight Terms Used?

Freight terms display on a customer receipt. They define the liability relationship for the customer and the seller between purchase and delivery.

How Are Freight Terms Created?

1. From the Configuration tab, select Freight Terms.

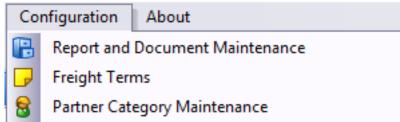


- 2. Create a new freight term by clicking **New**.
- 3. Fill the Row that appears in the grid with a Code & Description.
- 4. Choose whether to enable or disable **Apply Freight Edits?**, **Predefined**, and **Base+Freight**.
- 5. Click Save and Close.

Your new freight term will be available to assign to trading partners.

How do I Delete a Freight Term?

1. From the **Configuration** tab, select **Freight Terms.**

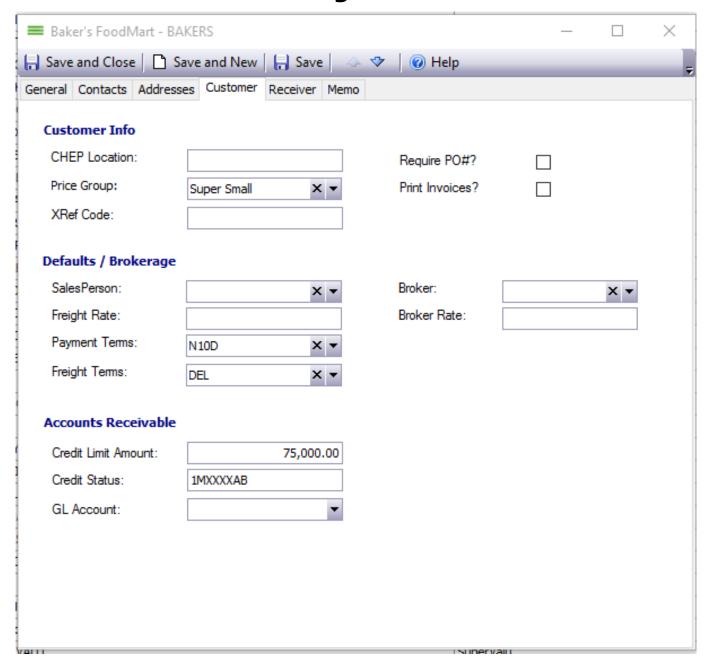


- 2. Select the row that contains the Freight Term you wish to delete.
- Click **Delete.**
- 4. Save and Close.

Where Are Freight Terms Assigned?

- Freight Terms can be assigned to Trading Partners. Access existing Trading Partners from Company > Find > Trading Partners. Click on the partner you would like to modify.
- Freght Terms can also be assigned to a New Trading Partner. Create a New Trading Partner from **Company** > **Start a Task** > **Trading Partners.**

Configuration



What are common definitions for Freight Terms used by Envio customers?

- Delivered seller assumes risk of damage during transport -- produce must meet specific grade at destination if so stated.
 - "U.S. No. 1 grapes delivered New York City" must be U.S. No. 1 on arrival in New York City.
- **FOB (Free On Board)** at shipping point (e.g. "FOB Delano, California") buyer has risk of damage during transit -- buyer has right of rejection -- suitable shipping condition warranty applies.
- FOBA (Free On Board Acceptance) at shipping point buyer has risk of damages during transit buyer accepts at shipping point -- no right of rejection -- suitable shipping condition warranty applies.
- FOBAF (Free On Board Acceptance Final) at shipping point buyer Page 2/3

(c) 2024 EnvioAg <support@envioag.com> | 2024-05-05 17:02

Configuration

has risk of damages during transit - buyer accepts at shipping point -- no right of rejection -- suitable shipping condition warranty does not apply - must be clear proof this term was agreed to by the buyer.

- **Inspection Final** seller obtains inspection to show compliance with contract and buyer has no remedy against the seller must be clear proof this term was agreed to by the buyer.
 - California Inspection Final
- Purchase After Inspection buyer has opportunity to inspect no right of rejection – suitable shipping condition does not apply – must be clear proof this term was agreed by the buyer.
- **Suitable Shipping Condition Warranty** seller liable for product arriving with abnormal deterioration if transportation normal (only applies to FOB and FOBA sales) check good delivery tolerances on the PACA website to determine if there is abnormal deterioration.
- **Open Price** price to be agreed upon sometime after shipment; if no agreement, buyer must prove reasonable price based on market reports and an accounting.
- Price Arrival price to be agreed upon after arrival; if no agreement, buyer must prove reasonable price based on market reports and an accounting.
- **PAS (Price After Sale)** price to be agreed upon after arrival and sale; if no agreement, buyer must prove reasonable price based on market reports and an accounting.

Common PACA Payment Terms

- Sale 10 days after acceptance
- Consignment 20 days after acceptance
- To Grower's by Grower's Agents 30 days after acceptance
- Terms can be changed by written agreement before the transaction. But see Payment Terms under The PACA Trust for what happens if terms are increased beyond 30 days from delivery.

Unique solution ID: #1003 Author: EnvioAg-Admin

Last update: 2017-05-30 18:12